## 2022 Metro Latino GDP Report Chicago - Naperville - Elgin MSA



#### generously funded by the Bank of America Charitable Foundation

An Economic and Demographic Profile of the Chicago (CHI) Metro Area

July 13, 2022

# How Latinos Support the Chicago Metro Economy

Past Present Future

### Past: How Did Latinos Support the Chicago Metro Economy?



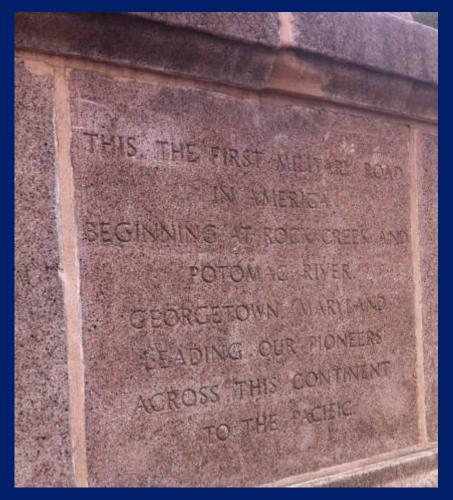
## North America, 1800



## The National Old Trail West, 1839




## The National Old Trail West, 1839



"THIS, THE FIRST MILITARY ROAD IN AMERICA, BEGINNING AT ROCK CREEK AND ...LEADING OUR PIONEERS ACROSS THIS CONTINENT TO THE PACIFIC"

### The American Narrative: West into the Wilderness











# New Spain, 1521-1821 World's No. 1 Economy

- Global
- Multiracial
- Multicultural
- Multilingual



## Spanish Illinois, 1763-1803

Rich Ouisconding De CANA SDSDA Miskow Lac Michigan & a Macaret Les Mascoutens Chicagou R dela Roche A Panis A 103 Octotalas Christal de Roche, les Ouicapou. Les Octotala S S N

The Spaniards and the Illinois Country, 1762-1800

Author(s): John Francis Bannon

Source: Journal of the Illinois State Historical Society (1908-1984), May, 1976, Vol. 69, No. 2 (May, 1976), pp. 110-118

Published by: University of Illinois Press on behalf of the Illinois State Historical Society

Stable URL: https://www.jstor.org/stable/40191185

# Illinois into New Spain's Economy 1763-1803



## Plan for Hospital in Natchez, 1790

provimam la noche del 17. del mef Mun utimo el Unan q'se caperimento on el expresado Puesto acabo de animar dho Morpital yaunque sele ha hecho el reparo indispensable p- el abriço delor Enfermol no se halla en estado de servir mas riempo pa Enfermol no se halla en estado de servir mas riempo pa Enfermol no se halla en estado de servir mos tiempo pa mismo que la Fatrica de otro nuevo.

## Spanish Forts, 1763-1804



## LLINOIS BICENTENNIAL THE STORY OF ILLINOIS

#### **Spanish Reales**





Flooding: an agent of change

This 1807 Spanish Reales (both obverse and reverse sides are shown) was worn as jewelry and found around the neck of a person buried in a Catholic cemetery near Kaskaskia. At the time he was buried, Kaskaskia was on the east side of the Mississippi River, but the river's course was altered during major flooding in 1881, which destroyed most of the town and exposed the graves.

Flooding is a frequent agent of change. The Mississippi River's course was changed by the flooding, and the town and the old cemetery are now located on the west side of the river. The Mississippi now occupies the last 10 miles of the former Kaskaskia River channel.

**Object Source:** 

Illinois State Museum

Period: • The Illinois Territory (1776-1818)

Categories: • Decorative Arts

#### Spanish Language Newspaper, St. Louis 1886



## Mexicans in Chicago, 1917

**12,000 MEXICANS MAKE HOMES IN OR NEAR CHICAGO** *Chicago Daily Tribune (1872-1922);* May 13, 1917; ProQuest pg. 7

### 12,000 MEXICANS MAKE HOMES IN OR NEAR CHICAGO

According to information received by THE TRIBUNE, there are 12,000 Mexicans scattered within a radius of 120 miles of Chicago.

Mexican colonies are living at South Chicago, Dalton, Galesburg, Steeger, and Chicago Heights, IIL, and at Corliss Wis

There are camps of Meinicans, constantly moving, along the routes of the Northwestern rallroad from Chicago to Milwaukee, and along the tracks at various points of the Chicago, Milwaukee,



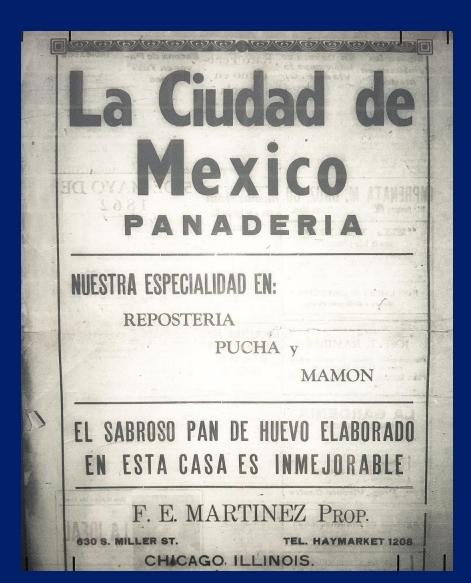
Gen. C. Aguitar (seated at left) one of Carranza's chief army officers, and (at right) Col. Edmundo E. Martinez, Mexican labor man now in the United States. The sign below, "We Know How to Work. We Do Not Want Arms."

# Fleeing Mexican Revolution, 1915

"We know how to work--- We don't ask for charity."

The Day Book, Chicago IL August 14, 1915

### Bakery, The City of Mexico Chicago, IL 1927



## Latinos Plan to Build Own Church,

City's Mexican Colony Plans Its Own Church Chicago Daily Tribune (1923-1963); Dec 8, 1940; ProQuest pg. SW1

#### City's Mexican Colony Plans ItsOwnChurch

Amid news of revolution and blood purge, news of army campaigns and



naval battles, back of the yards Mexicans are embarking upon a church buying campaign. The leaders are J. E. Chico, president; **Miss Mary Louise** Garibay, vice president; Miss Mercedes Olivares, secretary: Sister Mary de Lara, treasurer: Mrs. J. M. de Rangel, assistant treasurer; J. E. Flores, J. I. Ramos, and J. J. Limon, commit.

Mary Louise Garibay, Lim tee assistants.


Church drives are as indigenous to the United States as apple ple and combread, but a church drive is a trifle different from ordinary when its backers consist of 100 families averaging five children to the family and \$25 a week income. This particu*Chicago Daily Tribune* Dec. 8, 1940 p. SW1

#### Bacilio and Paula Valencia, Military Family, South Deering, 1942



Courtesy: Southeast Historical Society

## Charrería in Chicago, 1969



## Taco Shop, Chicago IL 1970



# Spanish-Language Newspapers, Chicago, IL 1913-2021



### Puerto Rican Parade, Chicago, IL ca. 1975



# New Chamber of Commerce Started in Pilsen, 2022

#### 2 | La Raza DOMINGO 22 DE MAYO DE 2022

#### #Chicago

La cobertura editorial de La Raza es posible en parte gracias al apoyo del Chicago Community Trust.

#### Belhú Sanabria LARAZA

Yadira Enríquez trabaja en el negocio de sus padres, Enríquez Produce Inc., en Pilsen desde que inició operaciones en 1989. La empresa importa productos perecederos de México para venderlos al mayoreo en Chicago y otros estados del Medio Oeste.

"Nuestros mercados son las tiendas de abarrotes, los restaurantes, las taquerías, los supermercados, nosotros les surtimos a ese tipo de tiendas, no es al consumidor directo, pero es a negocios que necesitan aguacates, cilantros, cebollas, verduras, frutas al mayoreo", explica Enríquez a La Raza. Ahora, ella es también la presidenta de la Cámara de Comercio de Pilsen.

Enríquez señaló que desde hace tiempo se quería crear una cámara de comercio pero que el impulso para hacerlo realidad fue la pandemia de covid-19. Enríquez dijo que la pandemia ha dejado ver una gran brecha de acceso a información, de acceso a capital y acceso a apoyo por parte de organizaciones gubernamentales. "Mucha de esa información necesitaba ser en español, los dueños de negocios no sabían con quién ir, a qué banco ir o no

## Lanzan nueva Cámara de Comercio de Pilsen

Para los miembros de su mesa directiva es clave escuchar las necesidades de los dueños de negocios y la comunidad para conocer sus prioridades y establecer estrategias para atenderlas



Los miembros de la Cámara de Comercio de Pilsen son voluntarios y tienen sus negocios en ese vecindario. cortesía CÁMARA DE COMERCIO DE PILSEN

des que tienen los dueños de negocios y la comunidad para conocer cuáles son sus prioridades y así establecer estrategias.

#### Buscan fortalecer la comunidad

Algunos de los servicios que la Cámara brindará a sus miembros es capacitación sobre cómo abrir y llevar un negocio, y sobre qué tipo de fondos hay para los negocios. También buscará una conexión entre lo que hay de apoyo en el gobierno local y lo que tienen acceso los negocios además de ofrecer asistencia bilingüe.

Enríquez convoca a que, si reside en Pilsen, compre cualquier producto o servicio dentro del barrio ya que es una forma de fortalecer vecindario. "La posición de la cámara que tenemos ahora es que somos negocios para negocios... Somos voluntarios y queremos ayudar a más negocios como ayudamos durante la pandemia".

Torres mencionó que la pandemia de covid-19 ha impactado en el área en diferentes niveles, tanto que algunos negocios han cerrado y otros se han mantenido abiertos por ser negocios esenciales.

La tienda de Torres abrió sus puertas en octubre de 2020 en plena pandemia. "La razón por la que abrí este negocio es porque no había suficientes lugares para arreglar celulares, bocinas, tabletas y relojes digitales. Si quiero arreglar mi teléfono de Apple tengo que ir hasta el centro de Chicago o a un suburbio,

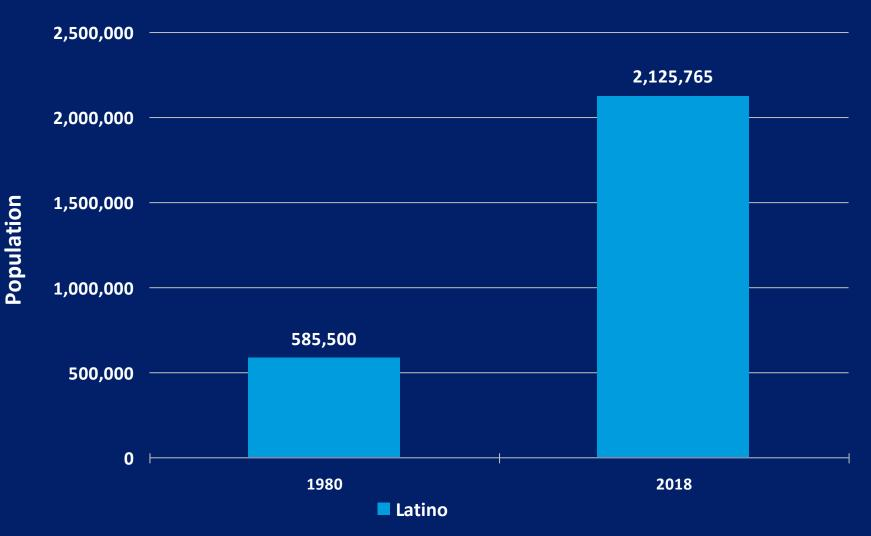
#### Latino Population Change, CHI Metro 1980-2018

• 585,500 in 1980



Bank of America

#### Latino Population Change, CHI Metro 1980-2018





Center for Economic Research & Forecasting: 2022 Metro Latino GDP Report Source: CESLAC Tabulations of American Community Survey Data (1980, 2018)

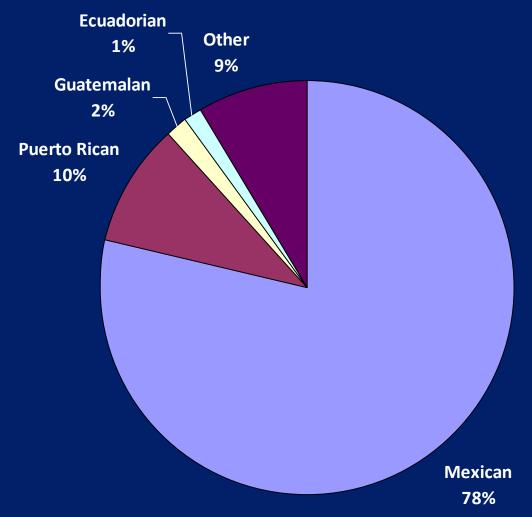
Bank of America

### Latino Population Change, CHI Metro 1980-2018

- 585,500 in 1980
- 2,125,765 in 2018
- 263% growth 1980-2018



### Latino National Origin, CHI Metro 2018





Center for Economic Research & Forecasting: 2022 Metro Latino GDP Report Source: CESLAC Tabulations of American Community Survey Data (2018)

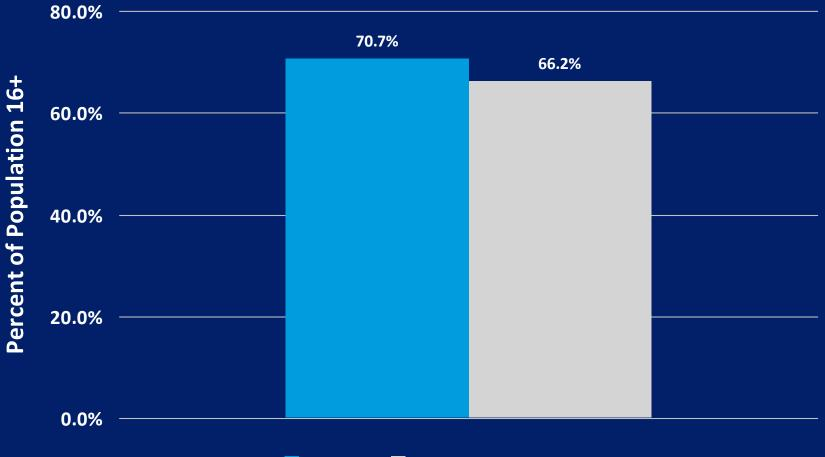
Bank of America



Novo-Hispanos created #1 Economy in the World 1513-1821

# Latino Shared Experience Today

### Latino Labor Force Participation, CHI Metro 2018



Latino Non-Latino



Center for Economic Research & Forecasting: 2022 Metro Latino GDP Report Source: CESLAC Tabulations of American Community Survey Data (2018: EMP+UNEMP+MIL/POPge16)

Bank of America

## Self-Sufficiency in Employment, CHI Metro 2018

- Private sector employment—Latinos are higher percentage
- Public sector—Latinos are lower percentage



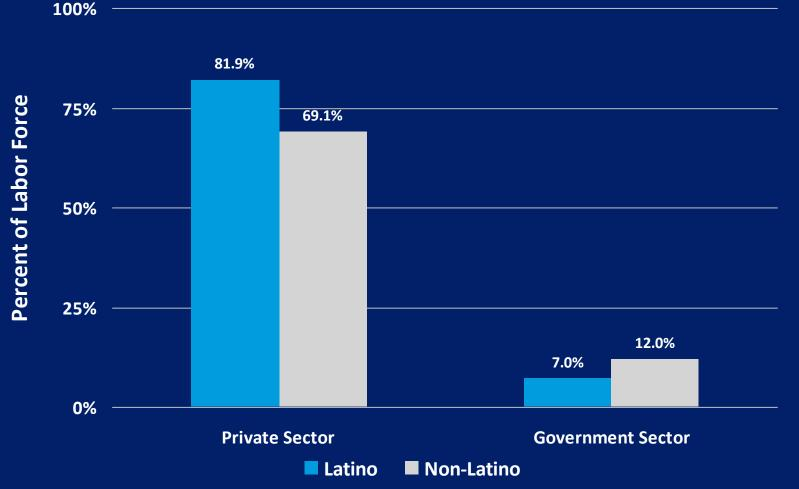
## **Shared Latino Experience in CHI Metro**

- High labor force participation
- High private sector employment





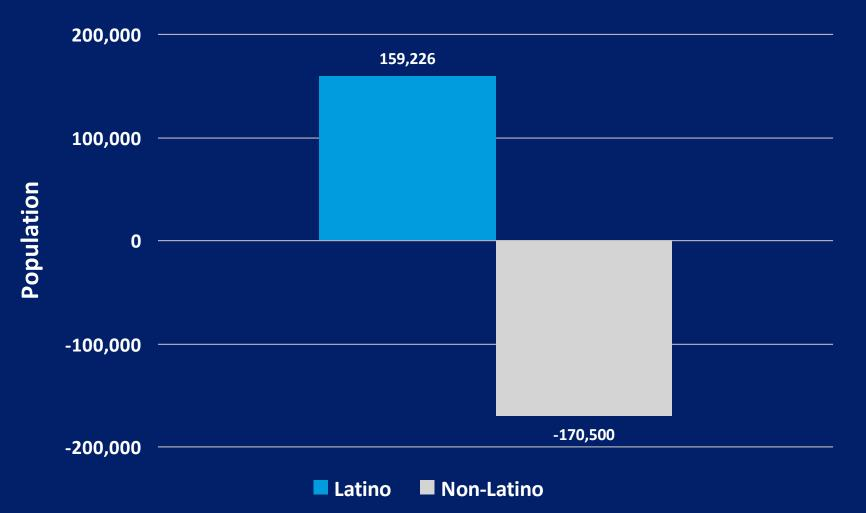
## Self-Sufficiency – Private and Government Sector Employment, Latino and Non-Latino, CHI Metro 2018





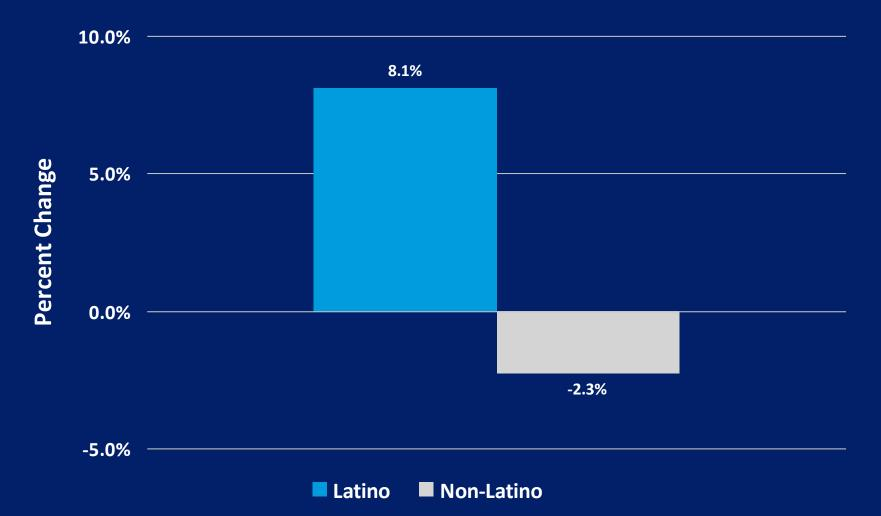
Center for Economic Research & Forecasting: 2022 Metro Latino GDP Report Source: CESLAC Tabulations of American Community Survey Data (2018)

## Latino Population Change, CHI Metro 2010-2018



Center for Economic Research & Forecasting: 2022 Metro Latino GDP Report Source: CESLAC Tabulations of American Community Survey Data (2010, 2018)

## Latino Population Change, CHI Metro 2010-2018





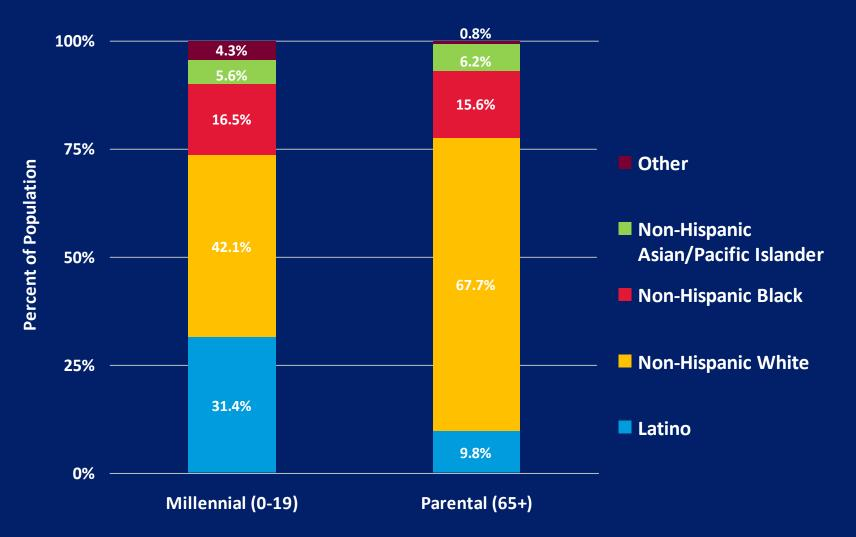
Center for Economic Research & Forecasting: 2022 Metro Latino GDP Report Source: CESLAC Tabulations of American Community Survey Data (2010, 2018)

## Younger Latinos, Older Non-Hispanic Whites, CHI Metro 2018

- Elderly majority are non-Hispanic White
- Youth Latinos are an increasing proportion



## Millennial and Parental Age, By Race/Ethnicity, CHI Metro 2018





Center for Economic Research & Forecasting: 2022 Metro Latino GDP Report Source: CESLAC Tabulations of American Community Survey Data (2018)

## Educational Increase, Latino Millennials over Latino Parental Generation, CHI Metro 2018

- Higher percent are high school graduates
- Higher percent attending college

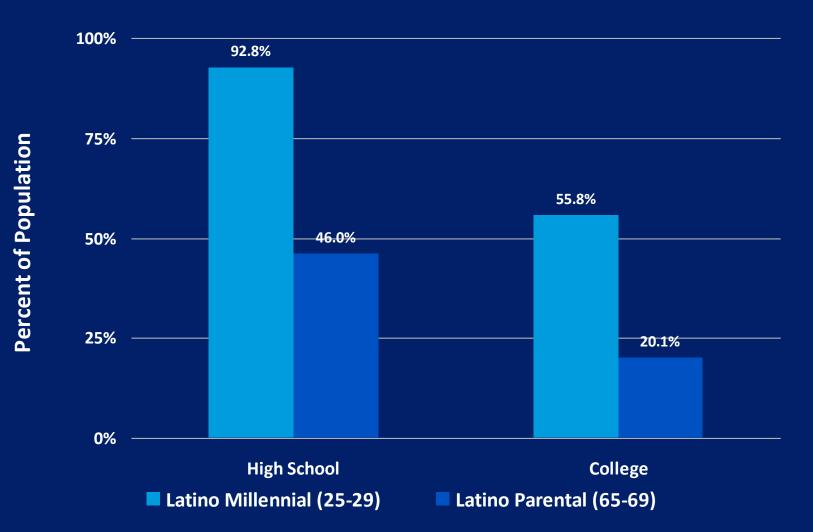


Congratulations to all #LatinoGrads from the University of Illinois Chicago!



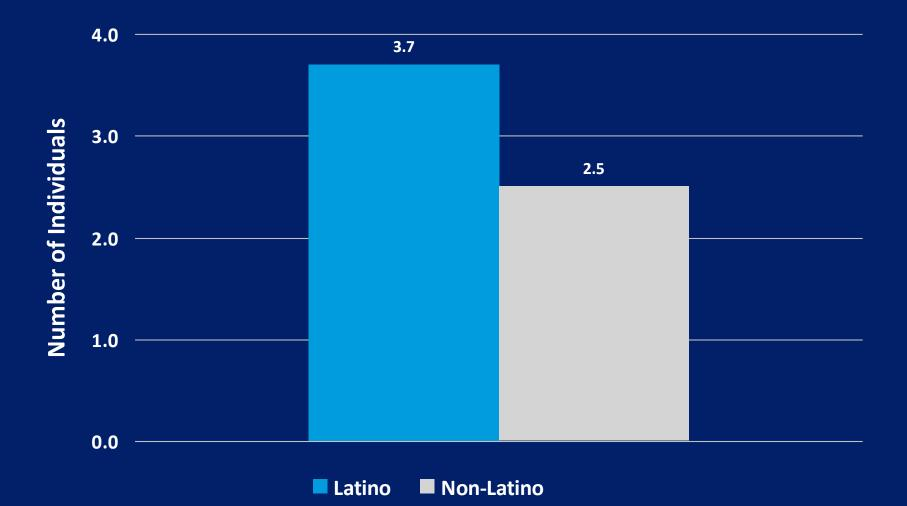


#### Latino High School and College Attendance, Millennial and Parental Generation, CHI Metro 2018



Center for Economic Research & Forecasting: 2022 Metro Latino GDP Report Source: CESLAC Tabulations of American Community Survey Data (2018)

## Average Household Size, Latino and Non-Latino CHI Metro 2018



11

Center for Economic Research & Forecasting: 2022 Metro Latino GDP Report Source: CESLAC Tabulations of American Community Survey Data (2018: Population/Occupied HH)

## Healthy Profile, United States, 2019

- Top 5 causes of death
  - 1. Heart Disease
  - 2. Cancer
  - 3. Unintentional Injuries
  - 4. Chronic Lower Respiratory Disease
  - 5. Stroke



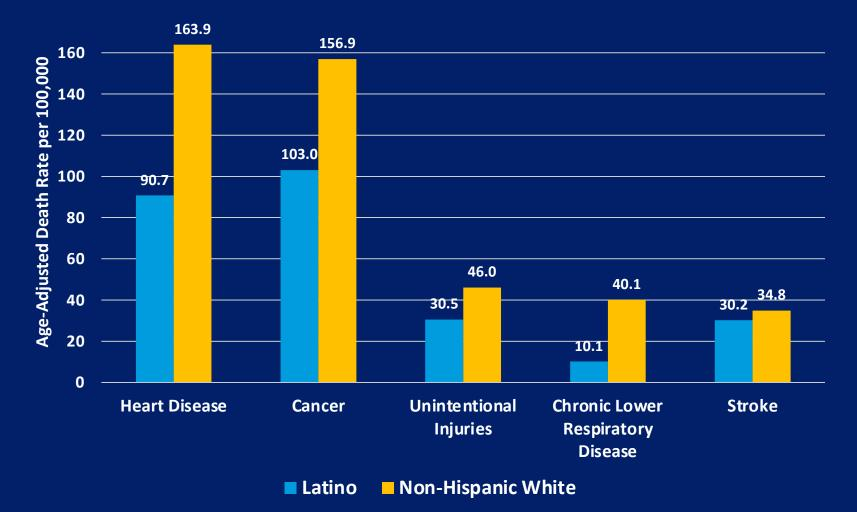
Center for Economic Research & Forecasting: 2021 State Latino GDP Report Source: NCHS Data Brief, no 395. Hyattsville, MD: National Center for Health Statistics. 2020.

#### Healthy Profile, Illinois 2018

• Lower mortality rates



## Age-Adjusted Death Rates, Latino and Non-Hispanic White, Illinois 2018





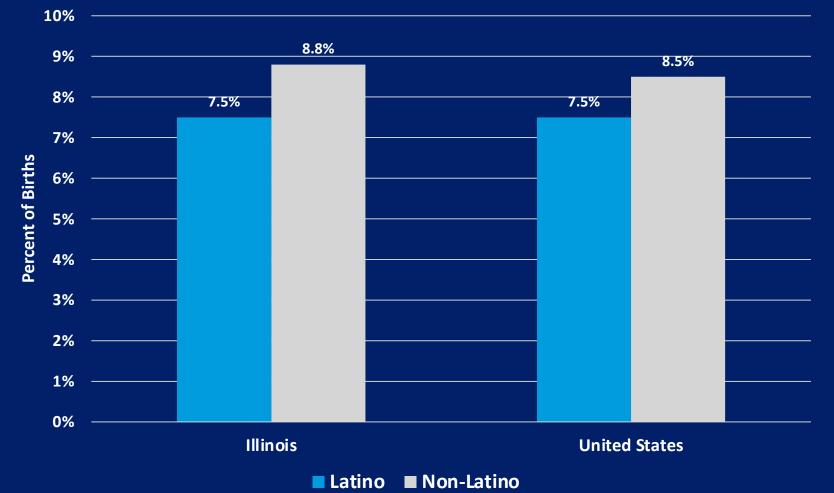
Center for Economic Research & Forecasting: 2021 State Latino GDP Report Source: CESLAC Tabulations of NCHS Underlying Cause of Death Data, CDC WONDER Database (2018)

#### Healthy Profile, Illinois 2018

- Lower mortality rates
- Lower percentage of low birth-weight babies



## Healthy Babies – Percent Born with Low Birth Weight, Latino and Non-Latino, Illinois and United States 2018





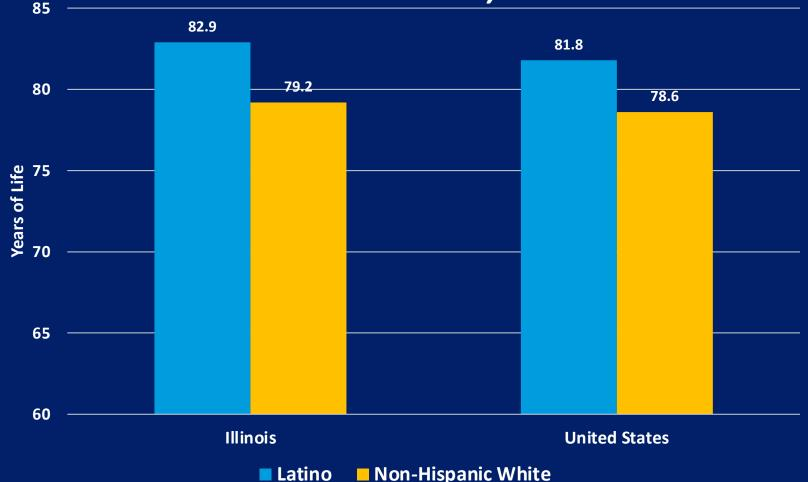
Center for Economic Research & Forecasting: 2021 State Latino GDP Report Source: CESLAC Tabulations of NCHS Natality Public-Use Data, CDC WONDER Database (2018)

#### Healthy Profile, Illinois 2018

- Lower mortality rates
- Lower percentage of low birth -weight babies
- Longer life expectancy



## Healthy Profile – Life Expectancy, Latino and Non-Hispanic White, Illinois and United States, 2018





Center for Economic Research & Forecasting: 2021 State Latino GDP Report Source: CESLAC Tabulations of Robert Wood Johnson Foundation Data (2018)

## 2021 How do Latinos Support the Illinois Economy?

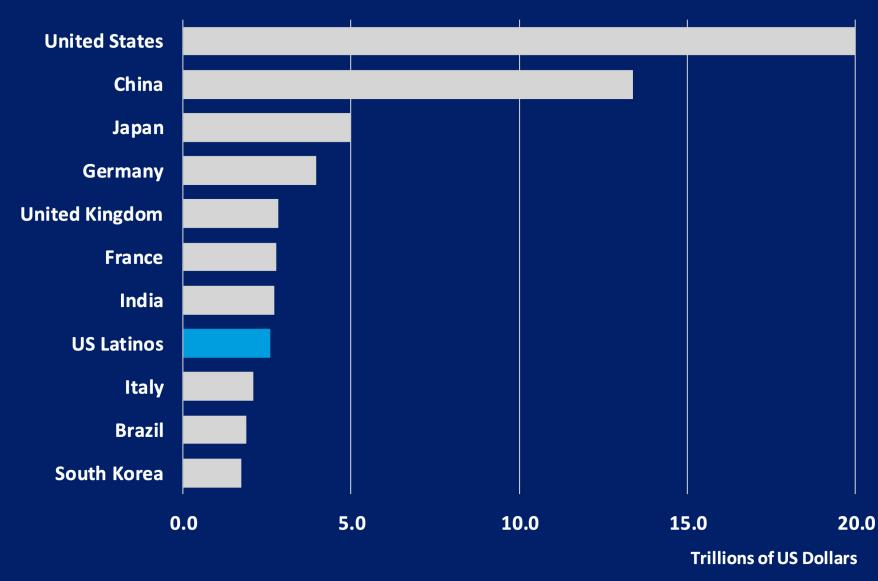
- Population growth
- Youth into labor force
- Rising high school graduates
- Rising college attendees
- Private sector employment
- Healthy profile
- Long life expectancy



## The Future

 Largely immigrant parents created world's 8<sup>th</sup> largest economy.

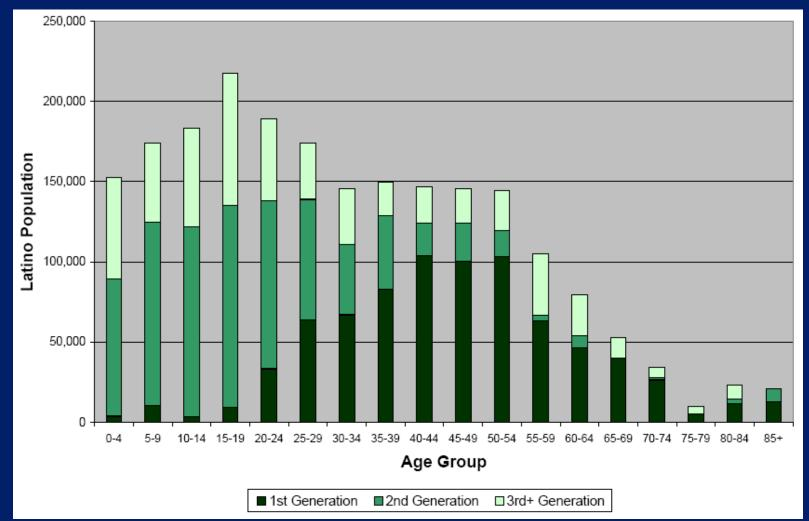
#### **Gross Domestic Product - 2018**





Center for Economic Research & Forecasting: 2021 State Latino GDP Report Source: International Monetary Fund, CLU-CERF

## Three Generations: Latino Population by Age Group, CHI Metro 2018





Center for Economic Research & Forecasting: 2022 Metro Latino GDP Report Source: CESLAC Tabulations of the Current Population Survey (CPS), March Supplement (2018)

## The Future

 Largely immigrant parents create world's 8<sup>th</sup> largest economy.



# The Future

- Largely immigrant parents create world's 8<sup>th</sup> largest economy.
- What kind of economy will their highly educated, US citizen, bilingual children create?



#### The End



Congratulations to all #LatinoGrads from the University of Illinois Chicago!



### The End